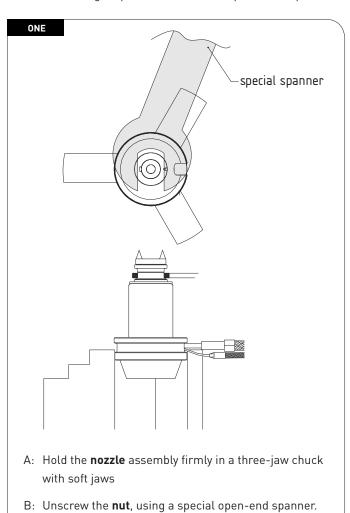
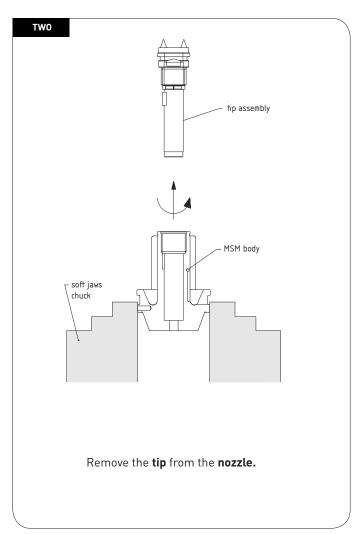
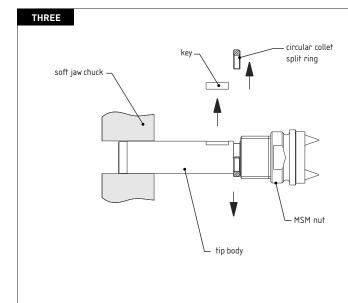
## Replacing a MSM Tip

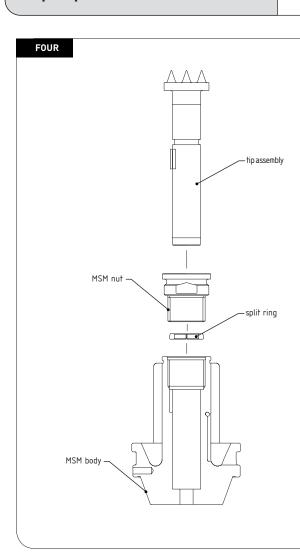
Use the following steps to install a MSM tip in a Mastip nozzle







- A: Firmly hold the **tip** assembly with a three jaw chuck with soft jaws
- B: Remove the **key** from the **tip** assembly.
- C: Carefully remove the **collet halves** from the **tip** assembly and remove the **MSM nut**.



- A: Replace the **tip** with a new **MSM tip**.
- B: Assemble the unit in reverse order. Align the **key** to the **nozzle body**.